IP44. DE outside lighting[®]

glim

instructions for use

- 1. Before using the luminaire for the first time, the battery has to be fully charged with the USB-C-cable, until the indicator light turns green (100% after approx. 3 hours charging time). The indicator light shines red during the charging process. The charging process has to be made indoors. The protection class IP44 is guaranteed, when the USB-C-charging socket is covered again by the USB-C-cover after the charging process (see picture 3).
- 2. Compose the luminaire: Place the magnetic luminaire pole on the luminaire base (see picture 1). Alternatively position the luminaire pole on a metallic surface (see picture 2)
- 3. Switching on/off and dimming in stages by operating the switch button (see picture 1):
 - level 1 -> switching on the luminaire and 25% of the maximum light intensity
 - level 2 -> 50% of the maximum light intensity
 - level 3 -> 100% of the maximum light intensity
 - level 4 -> switching off the luminaire
- 4. With a fully charged battery the luminaire can be used as follows:
 - approx. 14 hrs. at 100% (level 3)
 - approx. 25 hrs. at 50% (level 2)
 - approx. 55 hrs. at 25% (level 1)

technical information:

LED/2700K system performance: 0,2 W/10 Im NiMH battery 3x 1000 mAh 1,2 m USB-C-cable (included) 5V DC 1,5A, USB-charger (not included)

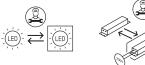


- IP44 protection class
- $\langle \! \! \rangle$ safety class 3

luminaire is suitable for mounting on normal inflammable fixing surfaces.

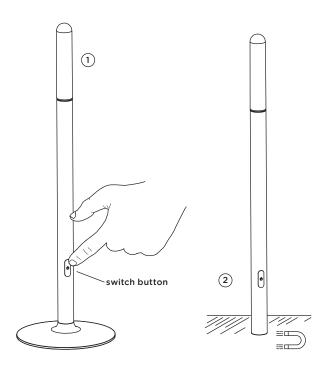
conformity mark CE

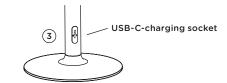
maintenance:





This luminaire contains built-in LED lamps and a battery. These can be replaced by the producer in case of a failure. In this case, please get in touch with your retailer.





care:

Regularly clean luminaire from dirt and deposits. Do not use a high pressure cleaner for cleaning. Please note care instructions at www.IP44.de.

safety:

We assume no accountability for damages which are a result of non-appropriate mounting or application of the luminaire. Modifications on the luminaire will result in loss of warranty.

instruction:

The luminaire may not come into contact with highly acidic or alkaline soils, or with other aggressive substances, chemicals or fertilizers